# FOREO



WORLD'S 1ST SILICONE SONIC TOOTHBURSH

TRAINING GUIDE



## THE TOOTHBRUSH RE-ENGINEERED



10,000x more hygienic than toothbrushes with nylon bristles\*



#### **ULTRA-HYGIENIC**





#### **GENTLE**

# **ELEVATE THE ART OF BRUSHING**





#### **EXTRA LONG-LASTING CHARGE**



#### **VERSATILE BRUSH HEADS**



#### SONIC PULSE TECHNOLOGY



# BRUSH BETTER WITH ISSA 2

ISSA 2 Features





Ultra-soft silicone prevents gum irritation



Sonic Pulse Technology clears away plaque and tartar buildup



Leaves teeth whiter, brighter and polished



Promotes overall oral hygiene

# WHICH ISSA 2 IS RIGHT FOR ME?

ISSA<sup>™</sup> 2



TOUGH ON PLAQUE GENTLE ON GUMS ISSA™ 2 sensitive set



2 heads are better than 1!

THE GENTLEST WAY TO BRUSH

# ISSA 2 RANGE













DEVICE NAME						
	•••	•0	• • • •	••	• • • •	••••

# **HOW TO USE THE ISSA 2**

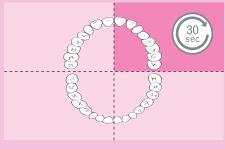
Don't change your brushing routine, just your toothbrush!



#### **APPLY TOOTHPASTE**

Use your regular toothpaste and turn on your ISSA 2 by pressing the center button





#### **BRUSH**

Brush your teeth using wide circular motions for 2 minutes; 30 seconds in each quadrant of the mouth.



#### **RINSE**

Turn off your device by pressing the same center button. Rinse your mouth and your ISSA 2 with water. Repeat twice per day for a fresher, brighter smile!

#### **TONGUE CLEANER**

OPTIONAL ATTACHMENT)

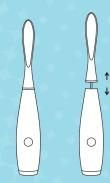
For a full-mouth clean, replace your brush head with the tongue cleaner, and use vertical strokes to gently scrub the tongue.

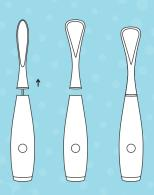
## **REPLACING YOUR ISSA 2 BRUSH HEAD**

Lift the brush head straight up to detach. With the bristles of the replacement head facing forward, align its center hole with the metal dowel and push down to attach securely.

We recommend changing your ISSA 2 brush head every 6 months. Each *sensitive* brush head and Tongue Cleaner lasts up to 1 year.

All ISSA brush heads are compatible with the ISSA 2 range.





# **CHARGING YOUR ISSA 2**

When the indicator light begins to blink, it's time to charge your device. Use the USB charging cord to connect to any outlet for 1 hour. When the indicator light stops blinking, your ISSA 2 is fully charged.



# **COMPLEMENTARY PRODUCTS**

#### **BRUSH HEADS**

# Hybrid sensitive Tongue Cleaner

**TOOTHPASTE** 





Try each individually, or experience the benefits of all 3 with the ISSA Professional Set

#### **FAQs**

#### WHAT KIND OF TOOTHPASTE CAN I USE WITH AN ISSA 2?

ISSA 2 brushes can be used with any standard toothpaste, tooth powder, tooth polish or other tooth-cleaning products. Do not use any toothpaste that contains bleach with the device. For best results, we recommend using FOREO *naturals* Smile-Perfecting Toothpaste.

#### FROM WHAT AGES CAN ISSA 2 BE LISED?

The ISSA 2 is suitable for ages 5 and up. However, for children over 5 years of age, we recommend starting with the ISSA mini 2. For children under 5, the ISSA mikro is recommended

#### HOW DO I CLEAN MY ISSA 2?

Clean the device after each use by rinsing the brush with warm water while running your fingers through the bristles. We recommend using FOREO's Silicone Cleaning Spray on the body of your ISSA 2 and rinsing with warm water afterwards for optimal results. Allow device to air-dry. We do not recommend placing the ISSA 2 in a UV sanitation case.

# CAN I USE THE ISSA 2 IF I AM UNDERGOING TREATMENT FOR ANY ORAL CONDITIONS?

ISSA 2 brushes were developed for gentle yet effective cleaning of teeth and gums, and it is ideal for users who have sensitive teeth and gums, receding gums or have undergone cosmetic dentistry. However, we recommend consulting your physician prior to using an ISSA 2 if you have medical concerns.

