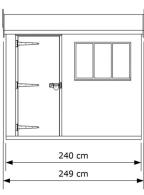
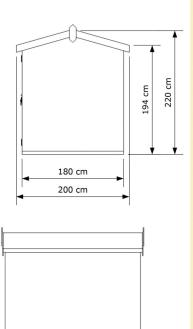


PRODUCT INFORMATION GUIDE Crane Balmoral Garden Shed 1.8 x 2.4m









PRODUCT SPECIFICATIONS

Dimensions: H220 x W180 x L240cm

Internal Height: 194cm to eaves

Side Walls: 19 x 125mm shiplap cladding on 38 x 75mm planned framing

Door: 750 x 1800mm motise and tenoned, framed ledged and bolted door with 3 x 400mm zinc plated T hinges and secured with a high security pad bolt.

Windows: One set of fixed windows with 4mm toughened glass.

Roof: 19 x 125mm tongue and groove matchboarding on 38 x 75mm planned framing covered with mineralised roofing felt.

Floor: 19 x 125mm tongue and groove floorboards treated with oak preservative sat on 38 x 75mm tanalized planed floor.

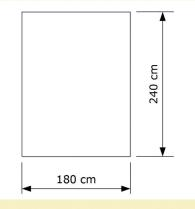
PREPARING A BASE

Although all Crane Garden Buildings have timber floors, you need a ready prepared base of paving slabs or concrete before you take delivery. It must be solid flat level and square.

To prepare this you require:

240 x 180cm paving slab base, laid on mortar **or**

240 x 180cm concrete base, no less than 10cm thick





PRODUCT INFORMATION GUIDE Useful information

PLANNING PERMISSION

Most Crane Garden Buildings fall within modern planning regulations. Please visit PlanningPortal.gov.uk where you will find up-to-date information on regulations for outbuildings and more information about planning and building regulations.

PAINT COLOURS

All Crane Garden Building studios are finished in a fully opaque micro-porous paint that protects the exterior timber. Our range of colours have been developed to fully compliment your garden and its surroundings. The exact colour may vary slightly to the picture shown on the website so we reccomment you order for reference a free paint sample by clicking on the link on the product page. **Free paint sample**

OUR TIMBER

We are an FSC certified company and we partner a timber mill in North Sweden who is also FSC certified thus ensuring a constant supply of high quality certified timber. We use Scots Pine that is sourced from an area of forest that has been growing for more than 130 years at latitudes above 650 North. In these conditions the trees are slowly grown making the timber more dense which ensures a high quality, close grain less sesceptible to dead knots. The mill manages their forests in a sustainable way replanting each tree. All of this cut timber is then independantly inspected, classified and stamped to ensure traceability and quality before being shipped to the UK. 90% of the timber waste produced at our workshops is used to fuel our heating system, therby we use no fossil fuels. The remaining waste we produce is sorted for recycling.

WHY CRANE GARDEN BUILDINGS?

Crane Garden Buildings are proud to be a UK manufacturer of superior garden buildings of all types for over 40 years. Based in Norfolk we are a family run business renowned for our exceptional quality, expertise and timeless design. All our buildings are manufactured to order on site in our Norfolk factory by skilled craftesmen where our workmanship is monitored to achieve and sustain high standards of quality and finish. We have a strong commitment to our delivery service, liasing with customers and meeting their expected delivery times. Your order will be delivered and fully assembled in your garden by our experienced team of fitters. As an FSC certifed company we behave in a sustainable way, reducing our impact on the environment by sourcing our wood from renewable sources.

