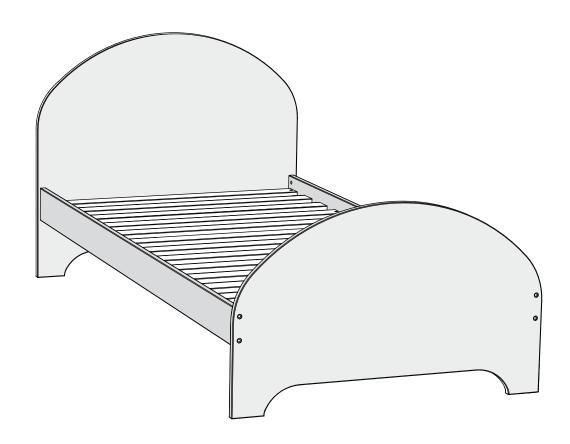


### Arc Single Bed

Stock number: 393 01501



IMPORTANT RETAIN FOR FUTURE REFERENCE READ CAREFULLY

H85 W 196.5 D 97.5cm

#### IMPORTANT! PLEASE KEEP THESE INSTRUCTIONS FOR FUTURE REFERENCE

Thank you for purchasing this Arc Single Bed. Please read the instructions and warnings carefully before use to ensure safe and satisfactory operation of this product.

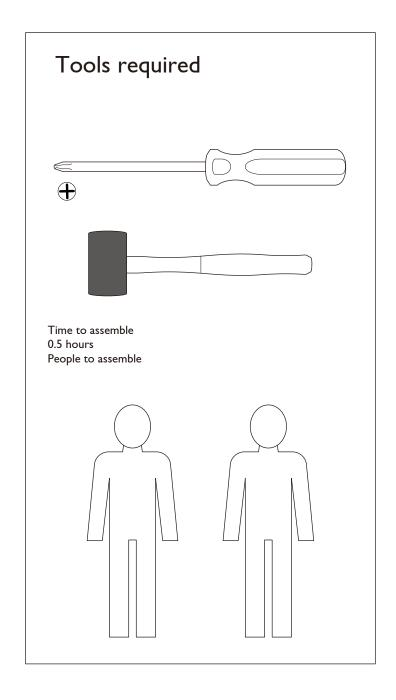
Your child's safety is your responsibility. If you have a query with this product or require replacement parts, please contact your nearest John Lewis department store.

Lay out the parts on a soft level surface and compare to the part/fixings checklist on page 3. Do not discard any packaging until you are sure that you have all the parts.

Keep children clear during assembly as pack contains small parts which may present a choking hazard. Recommended mattress:  $190 \times 90$ cm (sold separately)

This product complies with BS 8509:2008+A1:2011.

The John Lewis Team



#### Warnings

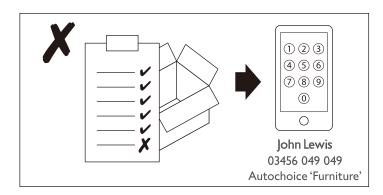
- $\triangle$  The product should only be used on firm, level ground.
- ⚠ Keep small parts out of reach of children.
- $\triangle$  Ensure the product is fully assembled as illustrated before use.
- ⚠ Care should be taken that no screws are loose because a child could trap parts of their body, or clothing (e.g. strings, necklaces, ribbons, dummies, etc) which could pose a risk of strangulation.
- $\triangle$  Any additional or replacement parts must only be obtained from John Lewis & Partners.
- △ During assembly children should be kept away from the product due to possible risk of injury.
- ⚠ Do not use this item if any components are missing or damaged.

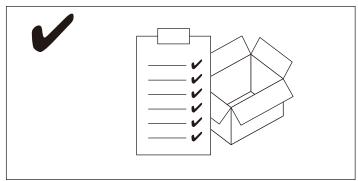
#### Do's

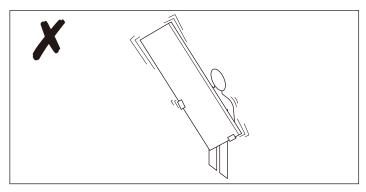
- ✓ Check the pack and make sure you have all the parts listed.
- ✓ Check all screws or bolts are tightened and inspect regularly.
- ✓ Make sure the legs remain in contact with the ground at all times.

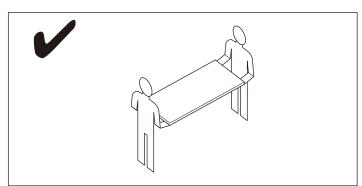
#### Don'ts

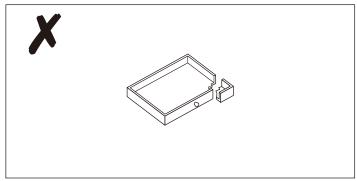
- **X** Do not over tighten screws or bolts.
- **X** Do not stand on the product.
- ✗ Do not use power tools to construct as over tightening and panel failure may occur.

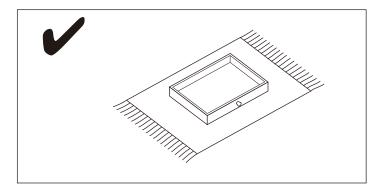


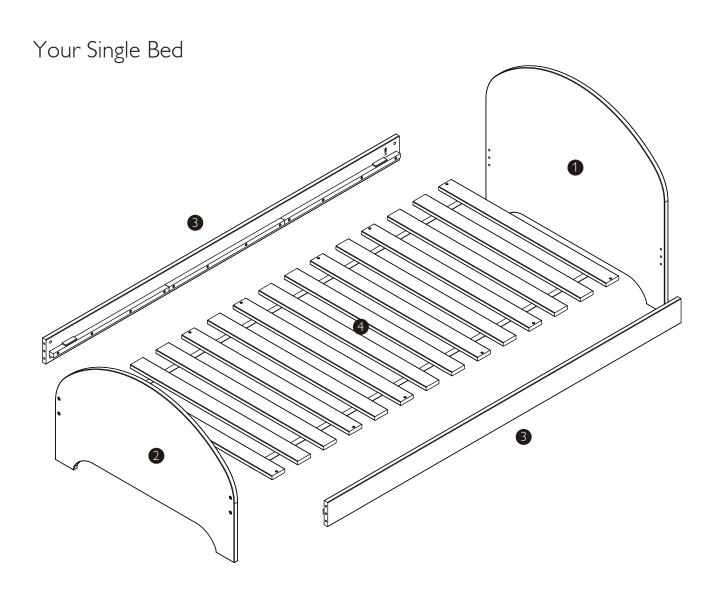












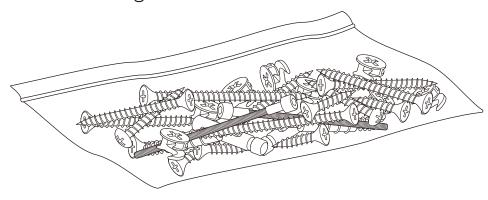
| Ref | DescriptionDimensionsHeadboard975mm × 850mm × 20mm |                       | Qty |
|-----|--|-----------------------|-----|
| 0   |  |                       | 1   |
| 2   | Footboard  | 975mm × 600mm × 20mm  | 1   |
| 3   | Side Rails 1925mm x 115mm x 43mm                   |                       | 2   |
| 4   | Slats  | 1890mm × 912mm × 18mm | 1   |

Internal dimensions

Stock number: 393 01501

Single Bed overall size: H85 W 196.5 D 97.5cm

### Fixtures and fittings



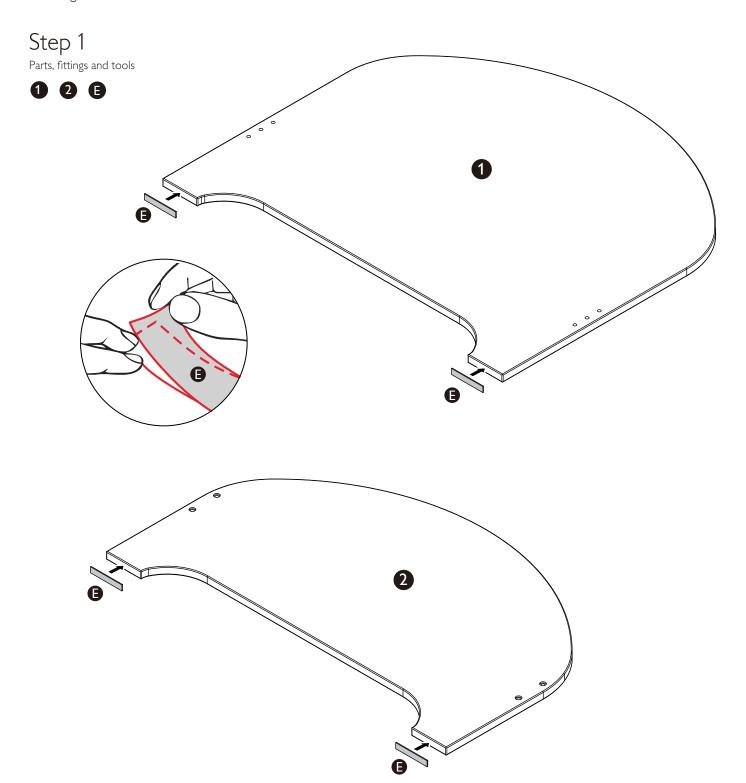
| Fixtures and fittings supplied (actual size) |                  |             | mm<br>0 10 20 30 40 50 60 70 80 90 |            |  |  |  |
|--|------------------|-------------|------------------------------------|------------|--|--|--|
| Ref  | Description      | Dimensions  | Qty                                |            |  |  |  |
| A  | Allen head screw | 6mm × 65mm  | 8                                  |            |  |  |  |
| В  | Barrel nut       | 10mm × 17mm | 8                                  |            |  |  |  |
| •  | Wooden dowels    | 8mm × 30mm  | 4                                  |            |  |  |  |
| •  | Screw            | 4mm × 30mm  | 12                                 | (4) mmmmm> |  |  |  |

## Fixtures and fittings supplied (not actual size)

| Ref | Description  | Dimensions | Qty |  |
|-----|--------------|------------|-----|--|
| •   | Allen key M4 | M4 x 106mm | 1   |  |
| •   | Felt Pads    |            | 4   |  |

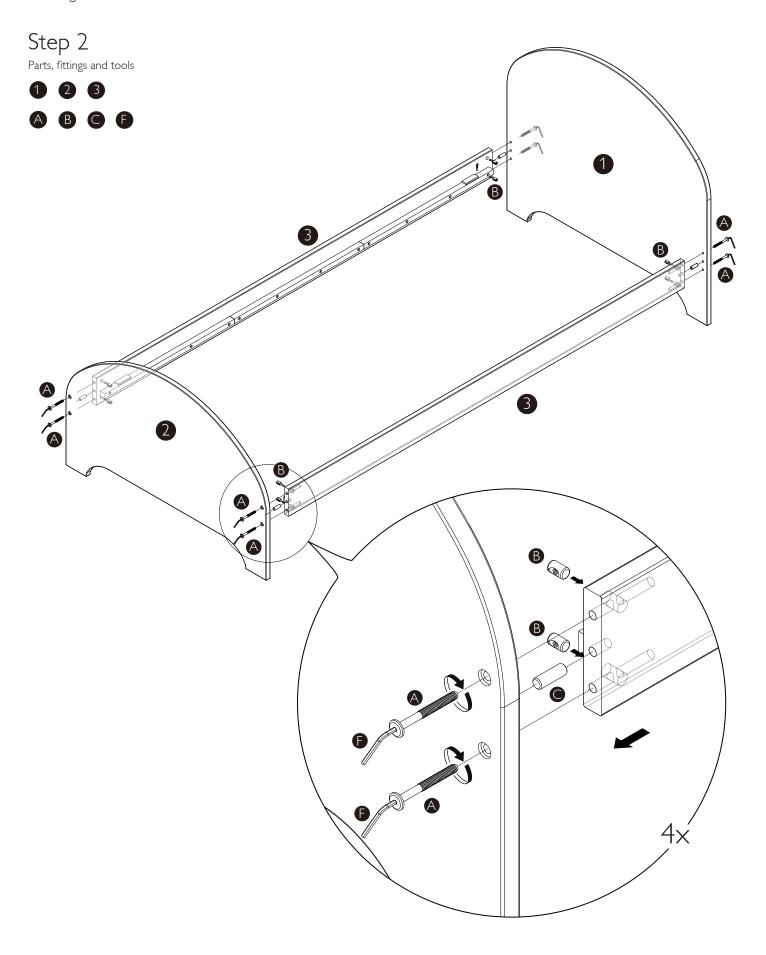
### Product assembly

Arc Single Bed



### Product assembly

Arc Single Bed



### Product assembly

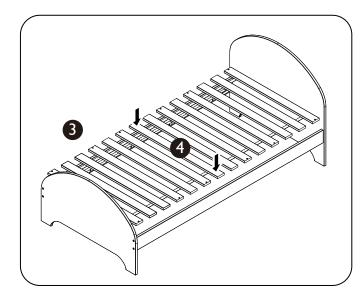
Arc Single Bed

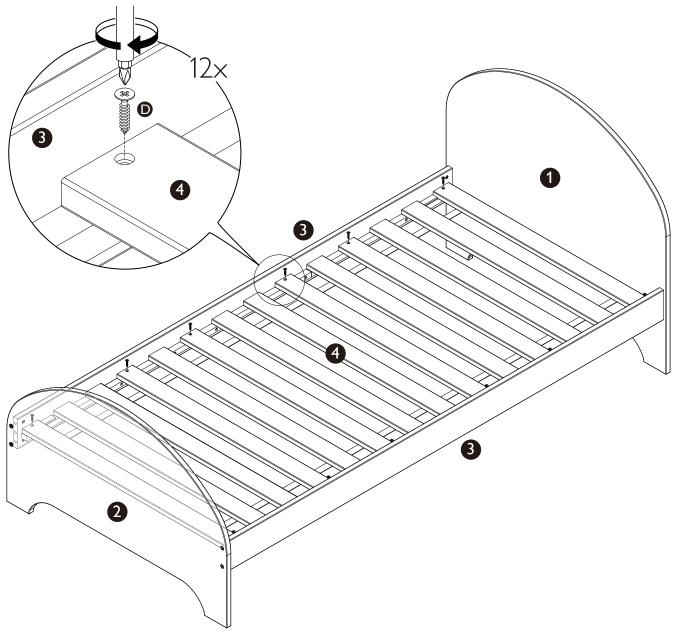
# Step 3 Parts, fittings and tools











#### Care and maintenance

Furniture with a hard lacquer, wax polish or painted surface should be dusted with a dry cloth.

Wax furniture will need to be given a coat of beeswax a couple of times a year to help maintain its lustre. Spray polishes are best avoided as they contain silicones which may spoil the furniture's surface by building up over time.

Our furniture will endure most temperatures in the home but it is best to avoid placing furniture next to heat sources such as radiators or fires. Be particularly careful with solid wood as the lack of humidity caused by central heating can cause damage such as warping.

#### Safety Instructions

Never drag furniture when moving it. Always lift it.

Periodically check all fixings to ensure none have come loose and re-tighten when necessary .

Please take care when handling or moving the furniture as careless handling may cause damage or injury.

Furniture can be dangerous if incorrectly installed. Any assembly should be carried out by a competent adult.

No liability will be accepted for damage or injury caused by incorrectly installed or assembled furniture.

During assembly, children should be kept away from the product due to possible risk of injury.

Do not use this item if any components are missing or damaged.

It is recommended that care is taken when moving heavy objects to a new location to avoid personal injury or damage to the furniture. Please be careful to retain all fittings when doing this.

Warning: Not suitable for children under 4 years old.

Warning: Do not place this child 's bed near heat sources, windows or other furniture.

Warning: Do not use this child 's bed if any part is broken, torn or missing.

Children are likely to play, bounce, jump and climb on furniture, therefore the furniture should not be placed too close to other furniture or windows, blind cords, curtain pulls or other strings or cords and should be placed either tight to any wall or have a gap of 300mm between the wall and the side of the bed.

This product complies with BS 8509:2008+A1:2011.

John Lewis Partnership 171 Victoria Street London SW1E 5NN johnlewis.com