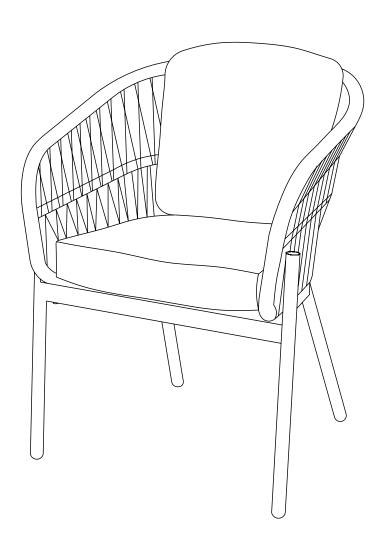
John Lewis

Basket Dining Chair - Pair Stock number: 82085508



Thank you for purchasing the Basket Dining Chairs. Please read the instructions and warnings carefully before use, to ensure safe and satisfactory operation of this product.

At John Lewis, we are committed to making great products possible.

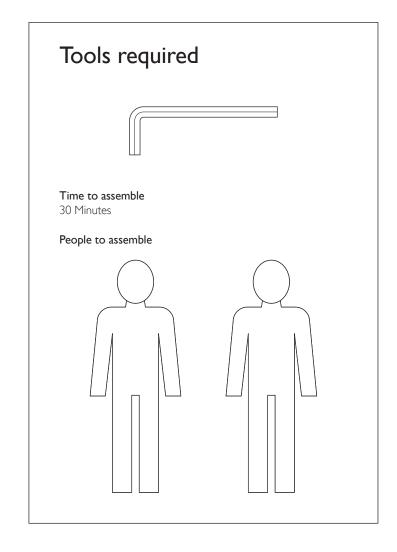
From our in-house Design Team, to our Buyers, we work together to bring great design to life.

Our expert Product Technologists work collaboratively with our buyers and suppliers to assure the legality, safety and quality of the product we sell.

We are all committed to designing and developing products to the highest industry standards.

We hope you are happy with your product and welcome any feedback or comments you may have.

The John Lewis Team



Important safety information

Warnings

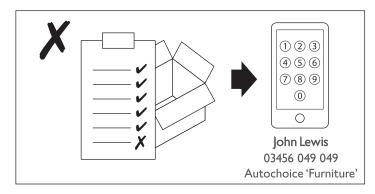
- ⚠ The product should only be used on firm, level ground.
- \triangle Keep small parts out of reach of children.
- \triangle Ensure the product is fully assembled as illustrated before use.

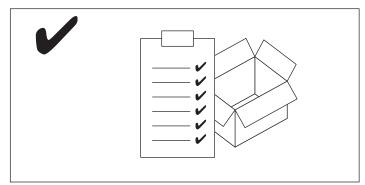
Do's

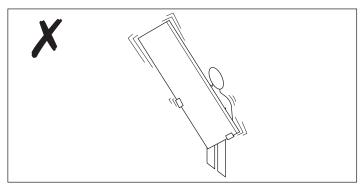
- ✓ Check the pack and make sure you have all the parts listed.
- ✓ Check all screws or bolts are tightened and inspect regularly.
- ✓ Make sure the legs remain in contact with the ground at all times.

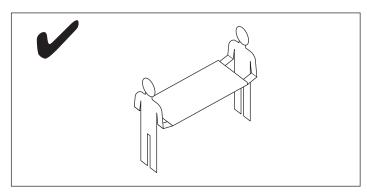
Dont's

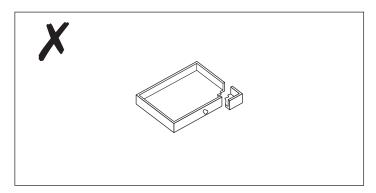
- X Do not over tighten screws or bolts.
- **X** Do not stand on the product.
- X Do not use power tools to construct as overtightening and panel failure may occur.

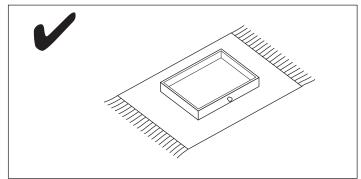




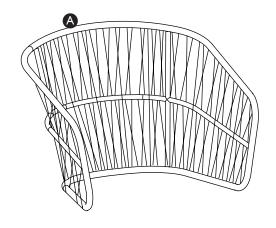


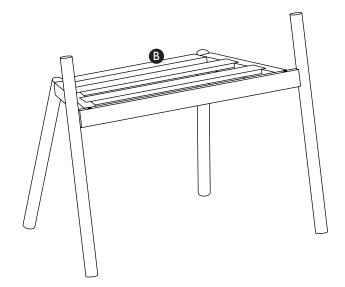


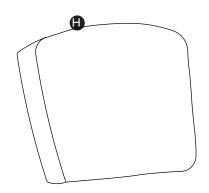


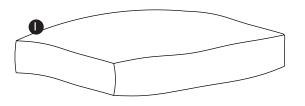


Basket Dining Chairs





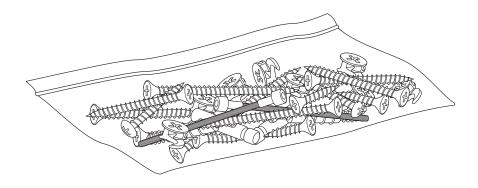




Ref	Description	Qty
A	Basket Chair Frame	2
В	Leg Frame	I
•	Back Cushion	2
0	Seat Cushion	2

Stock number: 82085508

Fixtures and fittings



Fixtures and fitting supplied (actual size)			
Ref	Description	Qty	
9	Washers M9 × 20 × 2mm	8	
Ð	Bolt M6 × 55 (mm)	4	
3	Bolt M6 × 45 (mm)	4	

Fixtures and fitting supplied (not actual size)

Ref	Description	Qty	
6	Bolt Cover	8	
G	Allen Key	I	

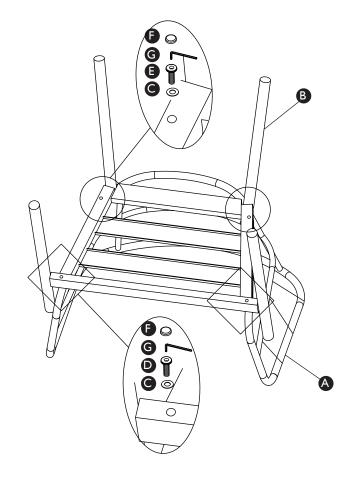
Product assembly Basket Dining Chair 82085508

Step I Parts, fittings and tools

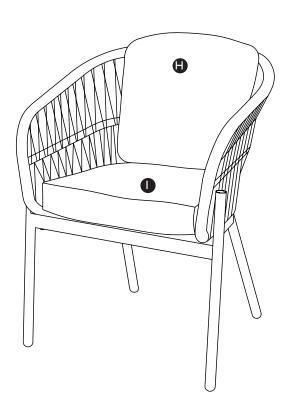








Step 2



Care guide

Care and maintenance

How to care for your Outdoor Furniture

Suitable for outdoor use. This product is made from powder coated aluminium.

Please make sure that all surfaces are protected from heat and liquids by mats and coasters. Wipe up any spills immediately and make sure that a mat or pad is placed under any paper if writing.

To extend the product life and appearance it is recommended to store the furniture in a cool dry, well ventilated place such as a garage or shed over winter or during periods of unseasonal weather.

Ensure that the furniture is clean and completely dry before putting in to storage. Do NOT enclose the product in a plastic or other non-permeable material as this promotes the growth of mildew and mould. Cover it with a dust sheet or furniture cover allowing the air to circulate around it.

We recommend that you clean your furniture at the beginning and end of the season. To clean the furniture remove all dirt using mild soap and water. Never use abrasive chemicals or cleaning agents. Rinse thoroughly and allow to dry. Bird droppings and tree sap should be cleaned off immediately.

If your furniture comes with cushions, when not in use it is recommended that they are stored in a clean and dry environment. Wipe up any spills immediately and always refer to the care label which will either be sewn to the back of the cushion or sewn inside if your cushion has a zip closure.

Safety instructions

This furniture has been designed for domestic use only.

Furniture can be dangerous if incorrectly installed or assembled, it should be carried out by a competent person.

No liability will be accepted for damage or injury caused by incorrectly installed or assembled furniture.

It is recommended that before moving heavy objects to a new location they are completely dis-assembled to avoid personal injury or damage to the furniture. Please be careful to retain all fittings when doing this.

Never drag furniture when moving it, always lift it.

Periodically check all fixings to ensure none have come loose and re-tighten where necessary.

Please take care when handling or moving the furniture as careless handling may cause damage or injury.

Ensure that the furniture is always on a solid and level surface at all times.

With all articulated furniture, please exercise care when folding, unfolding and adjusting positions to avoid any possibility of pinched or trapped fingers.

Retain these instructions for future reference.