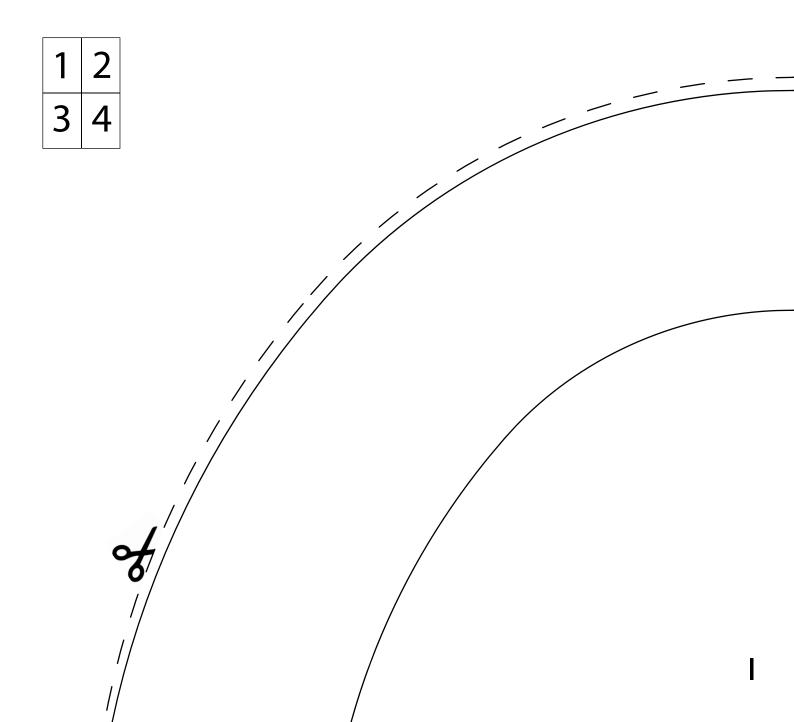
## Does it Fit?

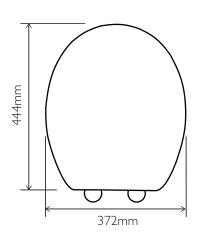
Toilet Seat Fit Template

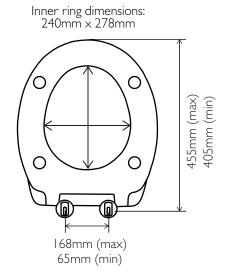
- 1) Print the guide on 4x A4 paper, ensure that you select 'Actual Size' or set 'Custom Scale' to 100%.
- 2) Tape all 4 pieces together with no overlap. **Note:** There will be a gap in the profile due to printing borders, the template size will still be correct.
- 3) Cut along the outline of the seat.
- 4) Lay the template over the pan, when you are happy that the profile fits, check that the fixing holes on the pan are within the hatched area.



## 80970137

## Slim Toilet Seat





General seat dimensions

Max/min fixing adjustment

