

Anyday Eucalyptus Side Table Stock number: 820 35109



H46 W48 D48cm

Thank you for purchasing the Anyday Side Table. Please read the instructions and warnings carefully before use, to ensure safe and satisfactory operation of this product.

At John Lewis, we are committed to making great products possible.

From our in-house Design Team, to our Buyers, we work together to bring great design to life.

Our expect Product Technologists work collaboratively with our buyers and suppliers to assure the legality, safety and quality of the product we sell.

We are all committed to designing and developing products to the highest industry standards.

We hope you are happy with your product and welcome any feedback or comments you may have.

The John Lewis Team

Tools required
Allen Key (supplied)
Time to assemble 30 Minutes
People to assemble

Important safety information

Warnings

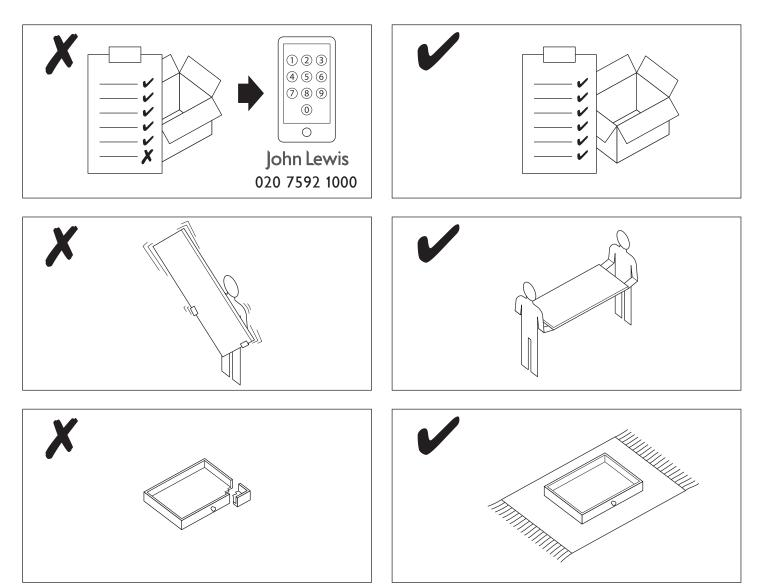
- \triangle The product should only be used on firm, level ground.
- \triangle Keep small parts out of reach of children.
- \triangle Ensure the product is fully assembled as illustrated before use.
- ▲ This product is not a toy, it contains moving parts and as such children should be supervised at all times when using the mechanism.
- ▲ Keep hands away from folding mechanisms to prevent entrapment. Make sure the table is fully opended and manually locked into position before use.
- \triangle Do not sit or stand on table or use a ladder as this may cause serious injury.
- \triangle Do not use the table if any part appears damaged, broken or missing.

Do's

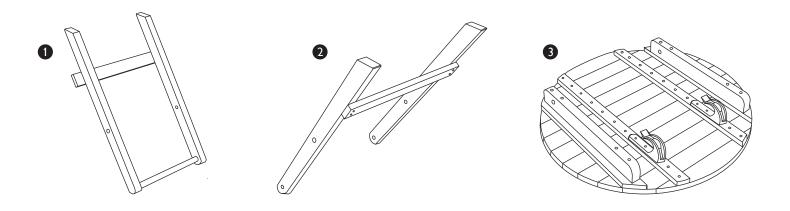
- ✓ Check the pack and make sure you have all the parts listed.
- ✓ Check all screws or bolts are tightened and inspect regularly.
- ✓ Make sure the legs remain in contact with the ground at all times.

Don'ts

- ✗ Do not over tighten screws or bolts.
- X Do not stand on the product.
- X Do not use power tools to construct as overtightening and panel failure may occur.

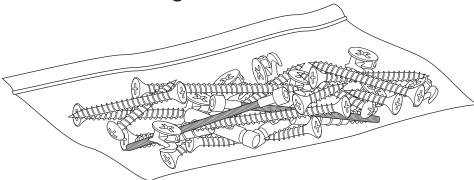


Your side table



Ref	Description	Dimensions	Qty
0	Inner leg frame	54 × 30 × 5 cm	1
2	Outer leg frame	54 × 30 × 5 cm	1
8	Top panel	48 × 48 × 6.5 cm	1

Fixtures and fittings



Fixtures and fittings supplied (not actual size)

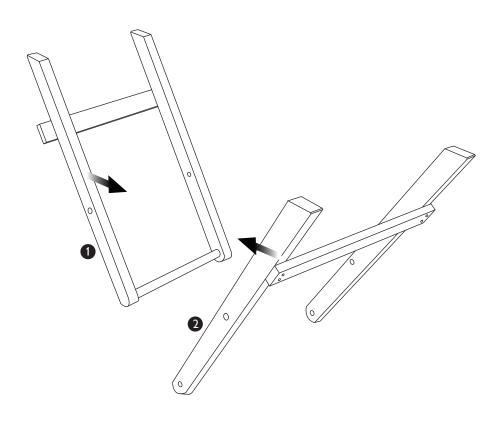
Ref	Description	Dimensions	Qty	
	Bolt	6mm x 35mm	4	
B	Washer	20mm x 2mm	4	
0	Allen key M4		1	

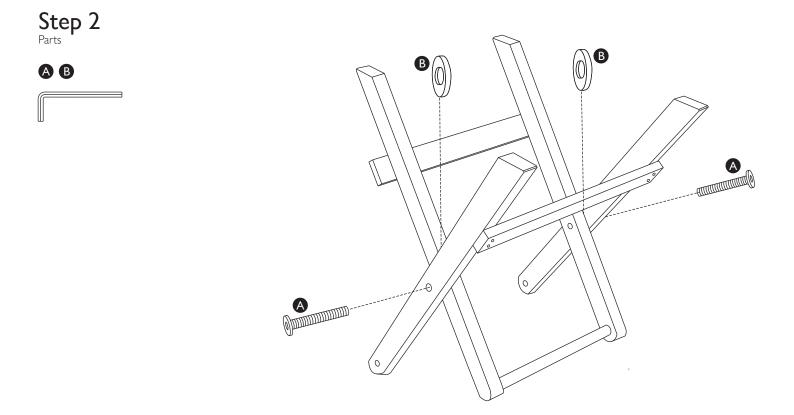
Stock number: 820 35109 Table overall size: H46 W48 D48cm

Product Assembly Anyday Eucalyptus Side Table 820 35109

Step 1 Parts



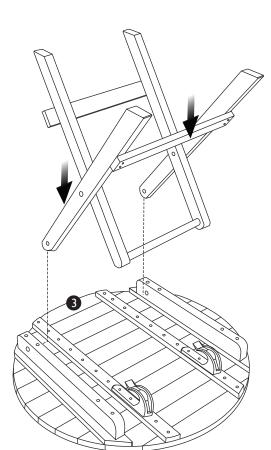




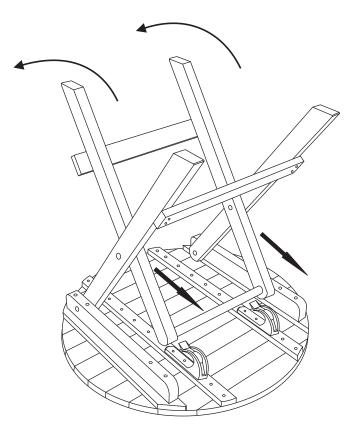
Product Assembly Anyday Eucalyptus Side Table 820 35109



3



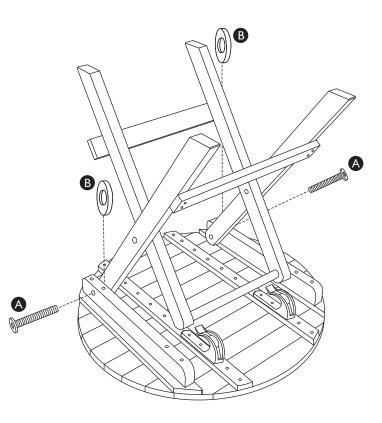
Step 4



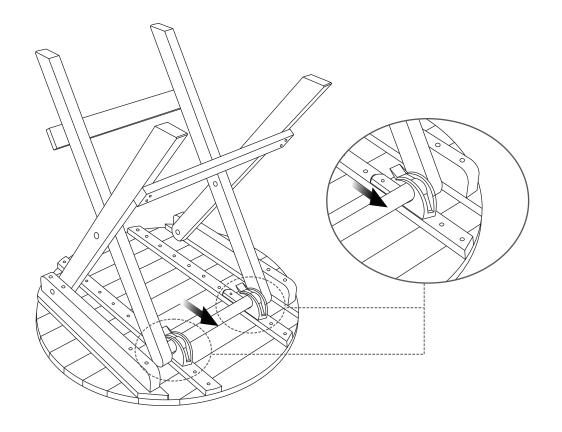
Product Assembly Anyday Eucalyptus Side Table 820 35109







Step 6



IMPORTANT, RETAIN FOR FUTURE REFERENCE: READ CAREFULLY!

Care guide

Care and maintenance

Wood furniture

Wood is a natural material which can deteriorate in appearance when left outside. A surface coating is recommended to protect the wood from exposure to moisture and UV rays which can cause splitting and darkening, when exposed to the weather. The finish should be regularly maintained to ensure that the wood is protected from moisture and the furniture continues to look its best. The wood has been treated with oil during manufacturing, so does not normally require an additional coating prior to use.

IF the furniture is intended to be left outside for a prolonged period of severe weatherconditions, another coat of oil is required.

When a top up coat is required, please follow the instructions in the maintenance section for the best results.

Fine surface cracks can appear in hardwood over time. If the wood is regularly coated and the product is stored according to the guidance in this instruction manual, this should not affect the structural integrity of the product.

How to care for your wood furniture

The wood care maintenance guide is for reference only. It is recommended to follow the application guide provided by varnish/oil manufacturers.

In order to maintain the appearance of the wood, regular coating of oil must be applied. The frequency will depend on the weather conditions experienced.

1. Oil is best applied with a clean cloth. Simply wipe the oil onto the wood surface straight from the container.

- 2. Treat all surfaces of the furniture. Please ensure that any hidden surfaces (sush as those exposed when the furniture in turned upside down) are also treated.
 - Particular care should be given to the end grain and any joints or crevices.
- 3. Let the surface dry out. This can take 4 to 12 hours but depends on the surrounding conditions.
- 4. Repeat step 2 & 3 with at least 2 more coats of oil. Extra coats will give semi gloss sheen once the oil has dried out. Any excess oil can by wiped off with a clean cloth. Please follow the application guide provided by varnish / oil manufacturers.

Safety instructions

Make sure the assembly instructions have been followed correctly.

Failure to follow all of the instructions and warnings may cause injury.

Keep fittings out of children's reach and keep children well away from the construction area.

Do not place very hot or very cold items directly on table surfaces.

Do not strike the wooden slats with hard or pointed items, or use the table as a chopping surface.

Do not use washing powders or any other substances containing abrasives, as there may scratch the table surface. Make sure the table is fully opended and manually locked into position before use.

Pregnant women should take additional care when using this product.

Children should always be under direct adult supervision whilst using this product and must not be allowed to operate any folding or adjustable mechanisms.

Always use on firm level ground, ensuring all legs remain in contact with the ground.

Keep hands away from folding mechanisms to prevent entrapment.

If the product is broken or damaged, discontinue use immediately.

Outdoor fair weather and domestic use only.

Always protect from severe weather conditions.

During bad weather or winter months the product should be stored in a cool and dry place. Keep away from fire.

John Lewis Partnership 171 Victoria Street London SW1E 5NN johnlewis.com